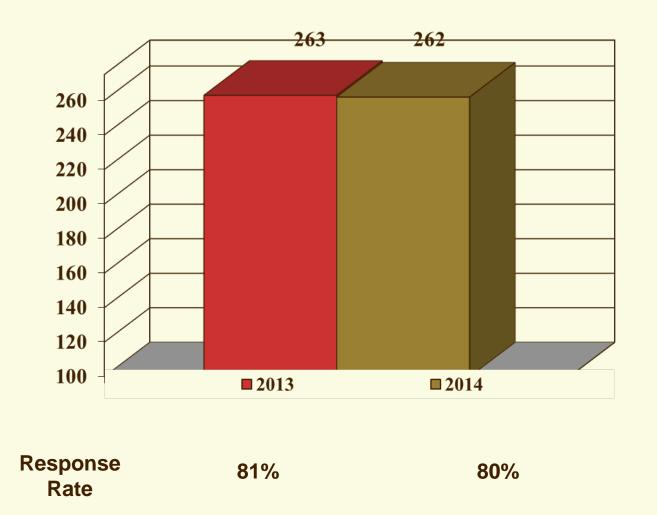
Auction Industry Survey For the Year Ended December 31, 2014

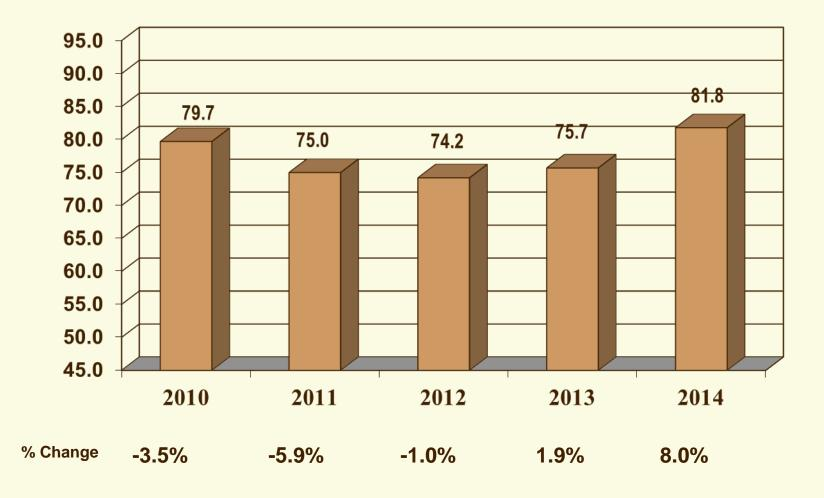


Compiled by: CliftonLarsonAllen LLP for the National Auto Auction Association

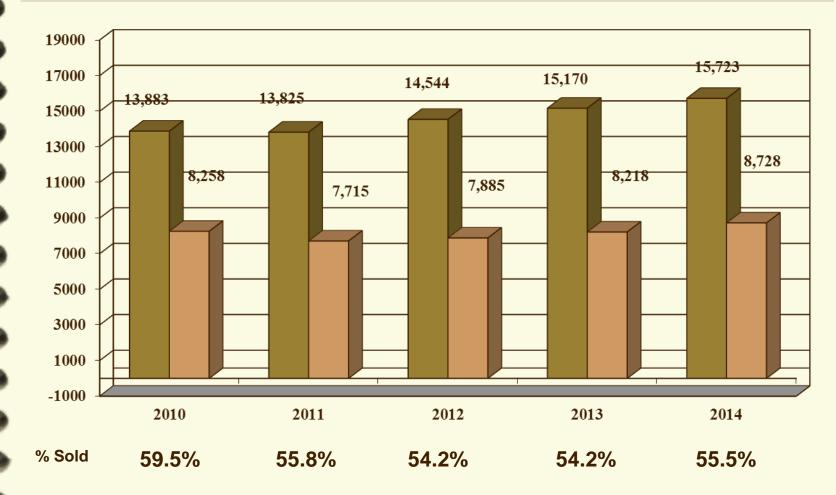
2014 Auction Industry Survey Participation



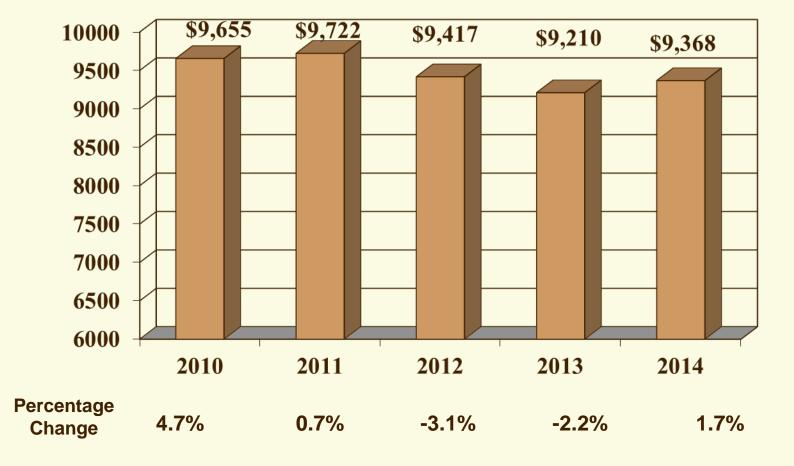
2014 Auction Industry Survey Projected Gross Value of Units Sold (Billions)



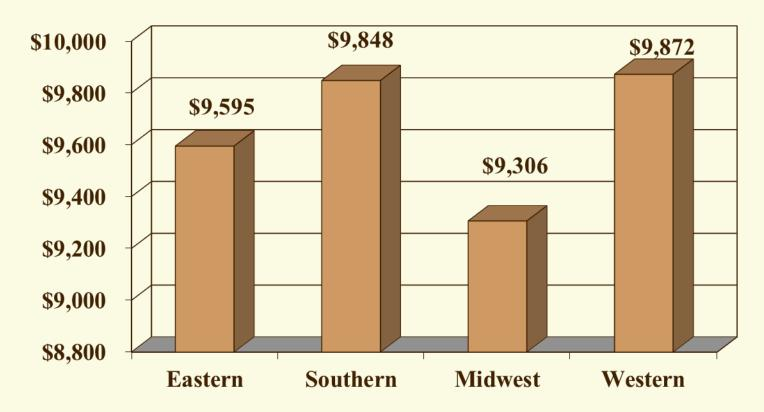
2014 Auction Industry Survey Projected Units Entered and Sold (000)



2014 Auction Industry Survey Projected Average Price Per Unit

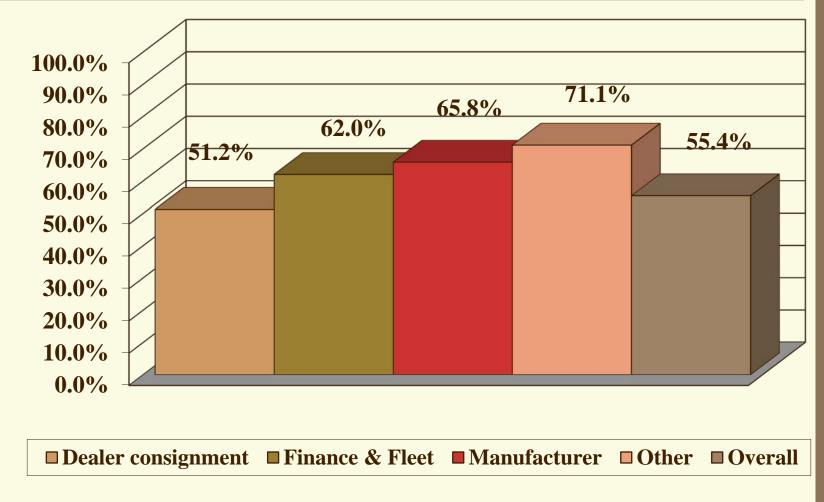


2014 Auction Industry Survey Average Price Per Unit By Chapter



Based on Actual Data Received

2014 Auction Industry Survey Percentage of Units Sold to Entered



2014 Auction Industry Survey Supplemental Data

Ĵ	Average Vehicle Price per Internet Sale:	
	 On Line Only Auctions 	\$17,549
	 Simulcasting 	\$14,896
Ĵ	Average Auctioneer Pay	\$636
Ĵ	Average Increase in Liability Insurance	7%
Ĵ	Average Increase in Healthcare Insurance	6%
Ĵ	Average Increase in Workers Comp	4%
ĵ	Average charitable contribution per auction	\$7,461
ĵ	Median charitable contribution per auction	\$1,784

Auction Industry Survey For the Year Ended December 31, 2014

Compiled by: CliftonLarsonAllen for the National Auto Auction Association